

CHS Access Report: July 2022

Version: 10/12/2022

I. Table of Contents

Contents

I.	Table of Contents
н.	Data Dictionary3
III.	Summary Data4
IV.	AMKC
V.	EMTC6
VI.	GRVC
VII.	NIC
VIII.	RMSC
IX.	RNDC
Х.	VCBC
XI.	WF

II. Data Dictionary

1	CHS Intakes (New Jail Admissions)	Definition			
1.1	Completed CHS Intakes	Number of new jail admission intake encounters completed by CHS providers			
1.2	Average time to completion once known to CHS (hours)	lumber of hours between check-in by DOC and check-out by CHS for completed intake encounters (1.1)			
2	Referrals made to mental health service	Definition			
2.1	Referrals made to mental health service	All book and cases with an initial referral to mental health in reporting month. Facility-specific reports reference the housing facility at the time of the mental health referral was made.			
2.2	Referrals seen within 72 hours	For all book and cases where an initial referral to mental health occurs in reporting month (2.1), total number of book and cases who had a mental health intake or psychiatric assessment where encounter date was <=72 hours from referral date.			
2.3	Percent seen within 72 hours	2.2 divided by 2.1			
	Scheduled services by discipline with outcomes	Definition			
		-Shows direct, scheduled service encounters, total overall and by discipline, and disaggregates by outcome category recorded (N, %). Excludes encounters			

	-Shows direct, scheduled service encounters, total overall and by discipline, and disaggregates by outcome category recorded (N, %). Excludes encounters scheduled for discharged patients.
3	-Specialty Clinic-On-Island encounters are for the following specialties: Audiology, Cardiology, Dermatology, Dialysis, ENT, Gynecology, Hand Specialist, ID Specialist, Nephrology, Neurology, Optometry, Orthopedic, Podiatry, Post Partum, Pre-Natal, Rehab Physical Therapy, Reproduction, Surgery
	-Specialty Clinic-Off-Island encounters are for the following specialties: Audiology, Breast, Cardiology, Cardiovascular, Chest, Dermatology,
	Endocrinology, ENT, Gastroenterology, General Surgery, Gynecology, Hand, Hematology, ID/Virology, Neurosurgery, Oncology, Ophthalmology, Oral
	Surgery, Orthopedic, Pain Management, Plastic Surgery, Podiatry, Renal, Rheumatology, Trauma, Urology, Vascular

4	Outcome Metrics	Definition
4.1	Percent completed	Sum of scheduled service outcomes "Seen" and "Refused & Verified" divided by "Total Scheduled Services"

5	Unscheduled Services	Definition
5.1	Sick call completed	Number of sick call encounters completed by CHS

III. Summary Data

1	CHS Intakes (New Jail Admissions)	Ν
1.1	Completed CHS Intakes	1432
1.2	Average time to completion once known to CHS (hours)	2.2

2	Referrals made to mental health service	Ν
2.1	Referrals made to mental health service	209
2.2	Referrals seen within 72 hours	158
2.3	Percent seen within 72 hours	76%

	Scheduled Services	Medio	al	Nur	sing	Menta	l Health	Reentry	Services	Dental/O	ral Surgery	Specialty Isla	Clinic - On and	Specialty Isla	Clinic - Off and	Substa	nce Use	Tot	tal
	Service Outcomes	N	%	N	%	N	%	N	%	N	%	N	%	N	%	N	%	N	%
	Seen	1354	39%	17841	65%	8245	52%	2456	63%	589	33%	771	31%	149	36%	998	90%	32403	57%
3	Refused & Verified	509	15%	2160	8%	166	1%	340	9%	49	3%	218	9%	40	10%	1	0%	3483	6%
	Not Produced	1458	42%	7488	27%	4787	30%	1016	26%	1091	62%	1360	55%	210	51%	98	9%	17508	31%
	Rescheduled by CHS	118	3%	27	0%	2581	16%	65	2%	43	2%	144	6%	5	1%	6	1%	2989	5%
	Rescheduled by Hospital	N/A	N/A	N/A	N/A	N/A	N/A	N/A	N/A	N/A	N/A	N/A	N/A	8	2%	N/A	N/A	8	0%
	Total Scheduled Services	3439	100%	27516	100%	15779	100%	3877	100%	1772	100%	2493	100%	412	100%	1103	100%	56391	100%

4	Outcome Metrics	Medical	Nursing	Mental Health	Reentry Services	Dental/Oral Surgery	Specialty Clinic - On Island	Specialty Clinic - Off Island	Substance Use	Total
4.1	Percent completed	54%	73%	53%	72%	36%	40%	46%	91%	64%

5	Unscheduled Services	N
5.1	Sick Call Completed	4028

Note: The Otis Bantum Correctional Center (OBCC) facility closed in June 2022.

IV. AMKC

1	CHS Intakes (New Jail Admissions)	Ν
1.1	Completed CHS Intakes	7
1.2	Average time to completion once known to CHS (hours)	6.9

2	Referrals made to mental health service	N
2.1	Referrals made to mental health service	0
2.2	Referrals seen within 72 hours	0
2.3	Percent seen within 72 hours	

	Scheduled Services	Medic	al	Nur	sing	Mental	Health	Reentry	Services	Dental/Or	al Surgery	Specialty Isla		• •	Clinic - Off and	Substa	nce Use	To	tal
	Service Outcomes	N	%	Ν	%	N	%	N	%	N	%	N	%	N	%	N	%	N	%
	Seen	168	20%	2628	50%	3351	66%	760	64%	231	32%	171	26%	50	32%	409	89%	7768	54%
3	Refused & Verified	114	14%	155	3%	26	1%	153	13%	5	1%	32	5%	20	13%	0	0%	505	4%
	Not Produced	541	66%	2447	47%	931	18%	274	23%	475	67%	423	64%	80	52%	52	11%	5223	36%
	Rescheduled by CHS	1	0%	1	0%	780	15%	4	0%	0	0%	33	5%	2	1%	1	0%	822	6%
	Rescheduled by Hospital	N/A	N/A	N/A	N/A	N/A	N/A	N/A	N/A	N/A	N/A	N/A	N/A	3	2%	N/A	N/A	3	0%
	Total Scheduled Services	824	100%	5231	100%	5088	100%	1191	100%	711	100%	659	100%	155	100%	462	100%	14321	100%

4	Outcome Metrics	Medical	Nursing	Mental Health	Reentry Services	Dental/Oral Surgery	Specialty Clinic - On Island	Specialty Clinic - Off Island	Substance Use	Total
4.1	Percent completed	34%	53%	66%	77%	33%	31%	45%	89%	58%

5	Unscheduled Services	N
5.1	Sick Call Completed	1012

V. EMTC

1	CHS Intakes (New Jail Admissions)	Ν
1.1	Completed CHS Intakes	1315
1.2	Average time to completion once known to CHS (hours)	1.8

2	Referrals made to mental health service	N
2.1	Referrals made to mental health service	196
2.2	Referrals seen within 72 hours	148
2.3	Percent seen within 72 hours	76%

	Scheduled Services	Medic	al	Nur	sing	Menta	l Health	Reentry	Services	Dental/O	ral Surgery	Specialty Isla	Clinic - On and	Specialty Isla	Clinic - Off and	Substa	nce Use	Tot	tal
	Service Outcomes	N	%	N	%	N	%	N	%	N	%	N	%	N	%	N	%	N	%
	Seen	92	24%	2839	63%	989	61%	425	57%	5	63%	12	14%	6	27%	390	90%	4758	61%
3	Refused & Verified	49	13%	238	5%	30	2%	67	9%	0	0%	0	0%	0	0%	0	0%	384	5%
	Not Produced	237	63%	1460	32%	355	22%	231	31%	3	38%	69	83%	16	73%	42	10%	2413	31%
	Rescheduled by CHS	0	0%	0	0%	259	16%	22	3%	0	0%	2	2%	0	0%	1	0%	284	4%
	Rescheduled by Hospital	N/A	N/A	N/A	N/A	N/A	N/A	N/A	N/A	N/A	N/A	N/A	N/A	0	0%	N/A	N/A	0	0%
	Total Scheduled Services	378	100%	4537	100%	1633	100%	745	100%	8	100%	83	100%	22	100%	433	100%	7839	100%

4	Outcome Metrics	Medical	Nursing	Mental Health	Reentry Services	Dental/Oral Surgery	Specialty Clinic - On Island	Specialty Clinic - Off Island	Substance Use	Total
4.1	Percent completed	37%	68%	62%	66%	63%	14%	27%	90%	66%

5	Unscheduled Services	N
5.1	Sick Call Completed	479

VI. GRVC

1	CHS Intakes (New Jail Admissions)	Ν
1.1	Completed CHS Intakes	0
1.2	Average time to completion once known to CHS (hours)	0.0

2	Referrals made to mental health service	N
2.1	Referrals made to mental health service	0
2.2	Referrals seen within 72 hours	0
2.3	Percent seen within 72 hours	

	Scheduled Services	Medic	al	Nur	sing	Mental	l Health	Reentry	Services	Dental/O	al Surgery	Specialty Isla		• •	Clinic - Off and	Substa	nce Use	To	ital
	Service Outcomes	N	%	Ν	%	N	%	N	%	N	%	N	%	N	%	N	%	N	%
	Seen	80	31%	1872	51%	1216	51%	187	70%	54	19%	19	8%	12	21%	47	100%	3487	48%
3	Refused & Verified	34	13%	290	8%	31	1%	9	3%	5	2%	1	0%	0	0%	0	0%	370	5%
	Not Produced	141	55%	1486	41%	800	34%	70	26%	218	76%	222	88%	44	76%	0	0%	2981	41%
	Rescheduled by CHS	0	0%	2	0%	339	14%	1	0%	11	4%	9	4%	0	0%	0	0%	362	5%
	Rescheduled by Hospital	N/A	N/A	N/A	N/A	N/A	N/A	N/A	N/A	N/A	N/A	N/A	N/A	2	3%	N/A	N/A	2	0%
	Total Scheduled Services	255	100%	3650	100%	2386	100%	267	100%	288	100%	251	100%	58	100%	47	100%	7202	100%

4	Outcome Metrics	Medical	Nursing	Mental Health	Reentry Services	Dental/Oral Surgery	Specialty Clinic - On Island	Specialty Clinic - Off Island	Substance Use	Total
4.1	Percent completed	45%	59%	52%	73%	20%	8%	21%	100%	54%

5	Unscheduled Services	N
5.1	Sick Call Completed	668

VII. NIC

1	CHS Intakes (New Jail Admissions)	N
1.1	Completed CHS Intakes	0
1.2	Average time to completion once known to CHS (hours)	0.0

2	Referrals made to mental health service	N
2.1	Referrals made to mental health service	0
2.2	Referrals seen within 72 hours	0
2.3	Percent seen within 72 hours	

	Scheduled Services	Medic	al	Nur	sing	Menta	l Health	Reentry	Services	Dental/O	ral Surgery	Specialty Isla	Clinic - On and	Specialty Isla	Clinic - Off and	Substa	nce Use	Tot	tal
	Service Outcomes	N	%	N	%	N	%	N	%	N	%	N	%	N	%	Ν	%	N	%
	Seen	227	66%	4634	80%	324	38%	97	68%	4	33%	146	56%	48	55%	15	94%	5495	74%
3	Refused & Verified	27	8%	807	14%	4	0%	14	10%	5	42%	28	11%	10	11%	1	6%	896	12%
	Not Produced	49	14%	307	5%	156	18%	26	18%	3	25%	56	22%	25	29%	0	0%	622	8%
	Rescheduled by CHS	43	12%	10	0%	365	43%	6	4%	0	0%	30	12%	2	2%	0	0%	456	6%
	Rescheduled by Hospital	N/A	N/A	N/A	N/A	N/A	N/A	N/A	N/A	N/A	N/A	N/A	N/A	2	2%	N/A	N/A	2	0%
	Total Scheduled Services	346	100%	5758	100%	849	100%	143	100%	12	100%	260	100%	87	100%	16	100%	7471	100%

4	Outcome Metrics	Medical	Nursing	Mental Health	Reentry Services	Dental/Oral Surgery	Specialty Clinic - On Island	Specialty Clinic - Off Island	Substance Use	Total
4.1	Percent completed	73%	94%	39%	78%	75%	67%	67%	100%	86%

5 U	Unscheduled Services	N
5.1 Si	Sick Call Completed	422

VIII. RMSC

1	CHS Intakes (New Jail Admissions)	Ν
1.1	Completed CHS Intakes	110
1.2	Average time to completion once known to CHS (hours)	5.7

2	Referrals made to mental health service	Ν
2.1	Referrals made to mental health service	11
2.2	Referrals seen within 72 hours	9
2.3	Percent seen within 72 hours	82%

	Scheduled Services	Medic	al	Nur	sing	Mental	Health	Reentry	Services	Dental/O	ral Surgery	Specialty Isla		Specialty Isla	Clinic - Off and	Substa	nce Use	Tot	al
	Service Outcomes	N	%	N	%	N	%	N	%	N	%	N	%	N	%	N	%	N	%
	Seen	464	60%	2476	73%	978	68%	375	80%	95	41%	257	47%	2	33%	53	87%	4700	68%
3	Refused & Verified	71	9%	268	8%	50	4%	34	7%	14	6%	28	5%	3	50%	0	0%	468	7%
	Not Produced	159	21%	619	18%	268	19%	47	10%	122	52%	210	38%	1	17%	4	7%	1430	21%
	Rescheduled by CHS	74	10%	11	0%	132	9%	14	3%	2	1%	57	10%	0	0%	4	7%	294	4%
	Rescheduled by Hospital	N/A	N/A	N/A	N/A	N/A	N/A	N/A	N/A	N/A	N/A	N/A	N/A	0	0%	N/A	N/A	0	0%
	Total Scheduled Services	768	100%	3374	100%	1428	100%	470	100%	233	100%	552	100%	6	100%	61	100%	6892	100%

4	Outcome Metrics	Medical	Nursing	Mental Health	Reentry Services	Dental/Oral Surgery	Specialty Clinic - On Island	Specialty Clinic - Off Island	Substance Use	Total
4.1	Percent completed	70%	81%	72%	87%	47%	52%	83%	87%	75%

5	Unscheduled Services	N
5.1	Sick Call Completed	510

IX. RNDC

1	CHS Intakes (New Jail Admissions)	Ν
1.1	Completed CHS Intakes	0
1.2	Average time to completion once known to CHS (hours)	0.0

2	Referrals made to mental health service	N
2.1	Referrals made to mental health service	0
2.2	Referrals seen within 72 hours	0
2.3	Percent seen within 72 hours	

	Scheduled Services	Medic	Medical		Nursing		Mental Health		Reentry Services		Dental/Oral Surgery		Specialty Clinic - On Island		Clinic - Off and	Substance Use		Total	
	Service Outcomes	N	%	N	%	N	%	N	%	N	%	N	%	N	%	N	%	N	%
	Seen	103	30%	937	63%	731	28%	383	58%	98	32%	80	35%	12	35%	66	100%	2410	42%
3	Refused & Verified	163	47%	48	3%	15	1%	33	5%	15	5%	50	22%	3	9%	0	0%	327	6%
	Not Produced	79	23%	494	33%	1529	60%	236	35%	179	58%	87	38%	19	56%	0	0%	2623	46%
	Rescheduled by CHS	0	0%	0	0%	293	11%	13	2%	16	5%	10	4%	0	0%	0	0%	332	6%
	Rescheduled by Hospital	N/A	N/A	N/A	N/A	N/A	N/A	N/A	N/A	N/A	N/A	N/A	N/A	0	0%	N/A	N/A	0	0%
	Total Scheduled Services	345	100%	1479	100%	2568	100%	665	100%	308	100%	227	100%	34	100%	66	100%	5692	100%

4	Outcome Metrics	Medical	Nursing	Mental Health	Reentry Services	Dental/Oral Surgery	Specialty Clinic - On Island	Specialty Clinic - Off Island	Substance Use	Total
4.1	Percent completed	77%	67%	29%	63%	37%	57%	44%	100%	48%

5	Unscheduled Services	N
5.1	Sick Call Completed	280

X. VCBC

1	CHS Intakes (New Jail Admissions)	Ν
1.1	Completed CHS Intakes	0
1.2	Average time to completion once known to CHS (hours)	0.0

2	Referrals made to mental health service	N
2.1	Referrals made to mental health service	0
2.2	Referrals seen within 72 hours	0
2.3	Percent seen within 72 hours	

	Scheduled Services	Medio	Medical		Nursing		Mental Health		Reentry Services		Dental/Oral Surgery		Specialty Clinic - On Island		Clinic - Off and	Substance Use		Total	
	Service Outcomes	N	%	Ν	%	N	%	N	%	N	%	N	%	N	%	Ν	%	N	%
	Seen	111	41%	1008	83%	488	38%	201	57%	100	48%	71	30%	10	27%	0	0%	1989	55%
3	Refused & Verified	42	15%	54	4%	0	0%	30	8%	5	2%	78	33%	3	8%	0	0%	212	6%
	Not Produced	120	44%	150	12%	410	32%	118	33%	88	43%	87	37%	23	62%	0	0%	996	28%
	Rescheduled by CHS	0	0%	3	0%	374	29%	4	1%	14	7%	0	0%	1	3%	0	0%	396	11%
	Rescheduled by Hospital	N/A	N/A	N/A	N/A	N/A	N/A	N/A	N/A	N/A	N/A	N/A	N/A	0	0%	N/A	N/A	0	0%
	Total Scheduled Services	273	100%	1215	100%	1272	100%	353	100%	207	100%	236	100%	37	100%	0	0%	3593	100%

4	Outcome Metrics	Medical	Nursing	Mental Health	Reentry Services	Dental/Oral Surgery	Specialty Clinic - On Island	Specialty Clinic - Off Island	Substance Use	Total
4.1	Percent completed	56%	87%	38%	65%	51%	63%	35%		61%

5	Unscheduled Services	N
5.1	Sick Call Completed	528

XI. WF

1	CHS Intakes (New Jail Admissions)	N
1.1	Completed CHS Intakes	0
1.2	Average time to completion once known to CHS (hours)	0.0

2	Referrals made to mental health service	N
2.1	Referrals made to mental health service	2
2.2	Referrals seen within 72 hours	1
2.3	Percent seen within 72 hours	50%

	Scheduled Services	Medical		Nursing		Mental Health		Reentry Services		Dental/Oral Surgery		Specialty Clinic - On Island		Specialty Clinic - Off Island		Substance Use		Total	
	Service Outcomes	N	%	Ν	%	N	%	N	%	N	%	N	%	Ν	%	N	%	N	%
	Seen	109	44%	1447	64%	168	30%	28	65%	2	40%	15	7%	9	69%	18	100%	1796	53%
3	Refused & Verified	9	4%	300	13%	10	2%	0	0%	0	0%	1	0%	1	8%	0	0%	321	9%
	Not Produced	132	53%	525	23%	338	61%	14	33%	3	60%	206	92%	2	15%	0	0%	1220	36%
	Rescheduled by CHS	0	0%	0	0%	39	7%	1	2%	0	0%	3	1%	0	0%	0	0%	43	1%
	Rescheduled by Hospital	N/A	N/A	N/A	N/A	N/A	N/A	N/A	N/A	N/A	N/A	N/A	N/A	1	8%	N/A	N/A	1	0%
	Total Scheduled Services	250	100%	2272	100%	555	100%	43	100%	5	100%	225	100%	13	100%	18	100%	3381	100%

4	Outcome Metrics	Medical	Nursing	Mental Health	Reentry Services	Dental/Oral Surgery	Specialty Clinic - On Island	Specialty Clinic - Off Island	Substance Use	Total
4.1	Percent completed	47%	77%	32%	65%	40%	7%	77%	100%	63%

5	Unscheduled Services	N
5.1	Sick Call Completed	129



CHS Access Report: August 2022

Version: 10/12/2022

I. Table of Contents

Contents

I.	Table of Contents
н.	Data Dictionary3
III.	Summary Data4
IV.	AMKC
V.	EMTC6
VI.	GRVC
VII.	NIC
VIII.	RMSC
IX.	RNDC
Х.	VCBC
XI.	WF

II. Data Dictionary

1	CHS Intakes (New Jail Admissions)	Definition
1.1	Completed CHS Intakes	Number of new jail admission intake encounters completed by CHS providers
1.2	Average time to completion once known to CHS (hours)	Number of hours between check-in by DOC and check-out by CHS for completed intake encounters (1.1)
2	Referrals made to mental health service	Definition
2.1	Referrals made to mental health service	All book and cases with an initial referral to mental health in reporting month. Facility-specific reports reference the housing facility at the time of the mental health referral was made.
2.2	Referrals seen within 72 hours	For all book and cases where an initial referral to mental health occurs in reporting month (2.1), total number of book and cases who had a mental health intake or psychiatric assessment where encounter date was <=72 hours from referral date.
2.3	Percent seen within 72 hours	2.2 divided by 2.1
	Scheduled services by discipline with outcomes	Definition
		-Shows direct, scheduled service encounters, total overall and by discipline, and disaggregates by outcome category recorded (N, %). Excludes encounters

	-Shows direct, scheduled service encounters, total overall and by discipline, and disaggregates by outcome category recorded (N, %). Excludes encounters scheduled for discharged patients.
3	-Specialty Clinic-On-Island encounters are for the following specialties: Audiology, Cardiology, Dermatology, Dialysis, ENT, Gynecology, Hand Specialist, ID Specialist, Nephrology, Neurology, Optometry, Orthopedic, Podiatry, Post Partum, Pre-Natal, Rehab Physical Therapy, Reproduction, Surgery
	-Specialty Clinic-Off-Island encounters are for the following specialties: Audiology, Breast, Cardiology, Cardiovascular, Chest, Dermatology,
	Endocrinology, ENT, Gastroenterology, General Surgery, Gynecology, Hand, Hematology, ID/Virology, Neurosurgery, Oncology, Ophthalmology, Oral
	Surgery, Orthopedic, Pain Management, Plastic Surgery, Podiatry, Renal, Rheumatology, Trauma, Urology, Vascular

4	Outcome Metrics	Definition
4.1	Percent completed	Sum of scheduled service outcomes "Seen" and "Refused & Verified" divided by "Total Scheduled Services"

5	Unscheduled Services	Definition
5.1	Sick call completed	Number of sick call encounters completed by CHS

III. Summary Data

1	CHS Intakes (New Jail Admissions)	Ν
1.1	Completed CHS Intakes	1502
1.2	Average time to completion once known to CHS (hours)	2.8

2	Referrals made to mental health service	Ν
2.1	Referrals made to mental health service	222
2.2	Referrals seen within 72 hours	166
2.3	Percent seen within 72 hours	75%

	Scheduled Services	Medic	al	Nur	sing	Menta	l Health	Reentry	Services	Dental/O	ral Surgery	Specialty Isla	Clinic - On and	Specialty (Isla	Clinic - Off and	Substa	nce Use	Tot	tal
	Service Outcomes	N	%	N	%	N	%	N	%	N	%	N	%	N	%	N	%	N	%
	Seen	1515	42%	16633	65%	9266	53%	2946	66%	682	38%	873	38%	239	35%	1078	91%	33232	58%
3	Refused & Verified	585	16%	1771	7%	153	1%	380	8%	55	3%	254	11%	90	13%	1	0%	3289	6%
	Not Produced	1395	39%	7141	28%	5101	29%	1054	24%	1035	58%	1085	48%	322	47%	87	7%	17220	30%
	Rescheduled by CHS	76	2%	36	0%	2929	17%	98	2%	4	0%	60	3%	14	2%	19	2%	3236	6%
	Rescheduled by Hospital	N/A	N/A	N/A	N/A	N/A	N/A	N/A	N/A	N/A	N/A	N/A	N/A	13	2%	N/A	N/A	13	0%
	Total Scheduled Services	3571	100%	25581	100%	17449	100%	4478	100%	1776	100%	2272	100%	678	100%	1185	100%	56990	100%

4	Outcome Metrics	Medical	Nursing	Mental Health	Reentry Services	Dental/Oral Surgery	Specialty Clinic - On Island	Specialty Clinic - Off Island	Substance Use	Total
4.1	Percent completed	59%	72%	54%	74%	41%	50%	49%	91%	64%

5	Unscheduled Services	N
5.1	Sick Call Completed	4548

Note: The Otis Bantum Correctional Center (OBCC) facility closed in June 2022.

IV. AMKC

1	CHS Intakes (New Jail Admissions)	Ν
1.1	Completed CHS Intakes	18
1.2	Average time to completion once known to CHS (hours)	4.6

2	Referrals made to mental health service	Ν
2.1	Referrals made to mental health service	1
2.2	Referrals seen within 72 hours	1
2.3	Percent seen within 72 hours	100%

	Scheduled Services	Medic	al	Nur	sing	Mental	l Health	Reentry	Services	Dental/O	al Surgery	Specialty Isla		• •	Clinic - Off and	Substa	nce Use	Tot	tal
	Service Outcomes	N	%	Ν	%	N	%	N	%	N	%	N	%	N	%	N	%	N	%
	Seen	222	23%	2509	45%	3712	62%	827	64%	230	37%	208	36%	91	34%	369	91%	8168	52%
3	Refused & Verified	161	17%	221	4%	26	0%	141	11%	10	2%	37	6%	41	15%	0	0%	637	4%
	Not Produced	575	60%	2828	51%	1143	19%	309	24%	387	62%	318	55%	135	50%	36	9%	5731	37%
	Rescheduled by CHS	0	0%	0	0%	1064	18%	6	0%	0	0%	16	3%	1	0%	0	0%	1087	7%
	Rescheduled by Hospital	N/A	N/A	N/A	N/A	N/A	N/A	N/A	N/A	N/A	N/A	N/A	N/A	1	0%	N/A	N/A	1	0%
	Total Scheduled Services	958	100%	5558	100%	5945	100%	1283	100%	627	100%	579	100%	269	100%	405	100%	15624	100%

4	Outcome Metrics	Medical	Nursing	Mental Health	Reentry Services	Dental/Oral Surgery	Specialty Clinic - On Island	Specialty Clinic - Off Island	Substance Use	Total
4.1	Percent completed	40%	49%	63%	75%	38%	42%	49%	91%	56%

5	Unscheduled Services	N
5.1	Sick Call Completed	1151

V. EMTC

1	CHS Intakes (New Jail Admissions)	Ν
1.1	Completed CHS Intakes	1378
1.2	Average time to completion once known to CHS (hours)	2.7

2	Referrals made to mental health service	N
2.1	Referrals made to mental health service	212
2.2	Referrals seen within 72 hours	157
2.3	Percent seen within 72 hours	74%

	Scheduled Services	Medic	al	Nur	sing	Menta	l Health	Reentry	Services	Dental/O	ral Surgery	Specialty Isla	Clinic - On and	Specialty Isla	Clinic - Off and	Substa	nce Use	Tot	tal
	Service Outcomes	N	%	N	%	N	%	N	%	N	%	N	%	N	%	Ν	%	N	%
	Seen	138	31%	3011	68%	1204	58%	444	54%	4	44%	19	29%	2	14%	444	91%	5266	63%
3	Refused & Verified	102	23%	212	5%	42	2%	70	9%	0	0%	0	0%	0	0%	0	0%	426	5%
	Not Produced	207	46%	1206	27%	465	22%	278	34%	5	56%	47	71%	12	86%	46	9%	2266	27%
	Rescheduled by CHS	0	0%	3	0%	380	18%	29	4%	0	0%	0	0%	0	0%	0	0%	412	5%
	Rescheduled by Hospital	N/A	N/A	N/A	N/A	N/A	N/A	N/A	N/A	N/A	N/A	N/A	N/A	0	0%	N/A	N/A	0	0%
	Total Scheduled Services	447	100%	4432	100%	2091	100%	821	100%	9	100%	66	100%	14	100%	490	100%	8370	100%

4	Outcome Metrics	Medical	Nursing	Mental Health	Reentry Services	Dental/Oral Surgery	Specialty Clinic - On Island	Specialty Clinic - Off Island	Substance Use	Total
4.1	Percent completed	54%	73%	60%	63%	44%	29%	14%	91%	68%

5	Unscheduled Services	N
5.1	Sick Call Completed	708

VI. GRVC

1	CHS Intakes (New Jail Admissions)	Ν
1.1	Completed CHS Intakes	0
1.2	Average time to completion once known to CHS (hours)	0.0

2	Referrals made to mental health service	N
2.1	Referrals made to mental health service	0
2.2	Referrals seen within 72 hours	0
2.3	Percent seen within 72 hours	

	Scheduled Services	Medic	al	Nur	sing	Menta	l Health	Reentry	Services	Dental/Or	al Surgery	Specialty Isla		Specialty Isla	Clinic - Off and	Substa	nce Use	To	tal
	Service Outcomes	N	%	Ν	%	N	%	N	%	N	%	N	%	N	%	N	%	N	%
	Seen	111	51%	2081	56%	1288	51%	268	72%	75	22%	33	17%	13	15%	53	95%	3922	52%
3	Refused & Verified	30	14%	297	8%	14	1%	10	3%	4	1%	2	1%	0	0%	1	2%	358	5%
	Not Produced	77	35%	1335	36%	741	29%	96	26%	256	76%	162	81%	69	78%	2	4%	2738	36%
	Rescheduled by CHS	1	0%	0	0%	498	20%	0	0%	0	0%	3	2%	3	3%	0	0%	505	7%
	Rescheduled by Hospital	N/A	N/A	N/A	N/A	N/A	N/A	N/A	N/A	N/A	N/A	N/A	N/A	3	3%	N/A	N/A	3	0%
	Total Scheduled Services	219	100%	3713	100%	2541	100%	374	100%	335	100%	200	100%	88	100%	56	100%	7526	100%

	4	Outcome Metrics	Medical	Nursing	Mental Health	Reentry Services	Dental/Oral Surgery	Specialty Clinic - On Island	Specialty Clinic - Off Island	Substance Use	Total
4	4.1	Percent completed	64%	64%	51%	74%	24%	18%	15%	96%	57%

5	Unscheduled Services	N
5.1	Sick Call Completed	623

VII. NIC

1	CHS Intakes (New Jail Admissions)	N
1.1	Completed CHS Intakes	0
1.2	Average time to completion once known to CHS (hours)	0.0

2	Referrals made to mental health service	N
2.1	Referrals made to mental health service	0
2.2	Referrals seen within 72 hours	0
2.3	Percent seen within 72 hours	

	Scheduled Services	Medic	al	Nur	sing	Menta	l Health	Reentry	Services	Dental/O	al Surgery	Specialty Isla	Clinic - On and	Specialty Isla		Substa	nce Use	Tot	tal
	Service Outcomes	N	%	N	%	N	%	N	%	N	%	Ν	%	N	%	Ν	%	N	%
	Seen	218	71%	4314	83%	359	46%	132	61%	7	58%	155	57%	61	46%	30	94%	5276	76%
3	Refused & Verified	21	7%	585	11%	3	0%	21	10%	1	8%	38	14%	23	17%	0	0%	692	10%
	Not Produced	51	17%	262	5%	168	21%	52	24%	2	17%	64	24%	38	29%	2	6%	639	9%
	Rescheduled by CHS	17	6%	11	0%	255	32%	10	5%	2	17%	14	5%	6	5%	0	0%	315	5%
	Rescheduled by Hospital	N/A	N/A	N/A	N/A	N/A	N/A	N/A	N/A	N/A	N/A	N/A	N/A	5	4%	N/A	N/A	5	0%
	Total Scheduled Services	307	100%	5172	100%	785	100%	215	100%	12	100%	271	100%	133	100%	32	100%	6927	100%

4	Outcome Metrics	Medical	Nursing	Mental Health	Reentry Services	Dental/Oral Surgery	Specialty Clinic - On Island	Specialty Clinic - Off Island	Substance Use	Total
4.1	Percent completed	78%	95%	46%	71%	67%	71%	63%	94%	86%

5 01	Inscheduled Services	N
5.1 Sid	ick Call Completed	391

VIII. RMSC

1	CHS Intakes (New Jail Admissions)	Ν
1.1	Completed CHS Intakes	100
1.2	Average time to completion once known to CHS (hours)	4.2

2	Referrals made to mental health service	N
2.1	Referrals made to mental health service	9
2.2	Referrals seen within 72 hours	8
2.3	Percent seen within 72 hours	89%

	Scheduled Services	Medic	al	Nur	sing	Menta	l Health	Reentry	Services	Dental/Or	al Surgery	Specialty Isla	Clinic - On and	• •	Clinic - Off and	Substa	nce Use	Tot	tal
	Service Outcomes	N	%	Ν	%	N	%	N	%	N	%	N	%	N	%	N	%	N	%
	Seen	498	67%	1834	73%	1210	76%	485	79%	105	44%	243	47%	4	44%	104	84%	4483	70%
3	Refused & Verified	77	10%	198	8%	32	2%	59	10%	11	5%	31	6%	2	22%	0	0%	410	6%
	Not Produced	109	15%	475	19%	246	15%	49	8%	124	51%	215	42%	3	33%	1	1%	1222	19%
	Rescheduled by CHS	55	7%	19	1%	114	7%	22	4%	1	0%	23	4%	0	0%	19	15%	253	4%
	Rescheduled by Hospital	N/A	N/A	N/A	N/A	N/A	N/A	N/A	N/A	N/A	N/A	N/A	N/A	0	0%	N/A	N/A	0	0%
	Total Scheduled Services	739	100%	2526	100%	1602	100%	615	100%	241	100%	512	100%	9	100%	124	100%	6368	100%

4	Outcome Metrics	Medical	Nursing	Mental Health	Reentry Services	Dental/Oral Surgery	Specialty Clinic - On Island	Specialty Clinic - Off Island	Substance Use	Total
4.1	Percent completed	78%	80%	78%	88%	48%	54%	67%	84%	77%

5	Unscheduled Services	N
5.1	Sick Call Completed	625

IX. RNDC

1	CHS Intakes (New Jail Admissions)	N
1.1	Completed CHS Intakes	0
1.2	Average time to completion once known to CHS (hours)	0.0

2	Referrals made to mental health service	N
2.1	Referrals made to mental health service	0
2.2	Referrals seen within 72 hours	0
2.3	Percent seen within 72 hours	

	Scheduled Services	Medio	al	Nur	sing	Menta	l Health	Reentry	Services	Dental/O	ral Surgery	Specialty Isl	Clinic - On and	• •	Clinic - Off and	Substa	nce Use	To	tal
	Service Outcomes	N	%	Ν	%	N	%	N	%	N	%	N	%	N	%	N	%	N	%
	Seen	122	33%	876	62%	855	31%	467	67%	119	40%	93	44%	29	44%	61	100%	2622	45%
3	Refused & Verified	143	38%	47	3%	18	1%	47	7%	13	4%	43	21%	11	17%	0	0%	322	5%
	Not Produced	109	29%	493	35%	1706	62%	167	24%	168	56%	71	34%	24	36%	0	0%	2738	47%
	Rescheduled by CHS	0	0%	0	0%	173	6%	16	2%	1	0%	2	1%	0	0%	0	0%	192	3%
	Rescheduled by Hospital	N/A	N/A	N/A	N/A	N/A	N/A	N/A	N/A	N/A	N/A	N/A	N/A	2	3%	N/A	N/A	2	0%
	Total Scheduled Services	374	100%	1416	100%	2752	100%	697	100%	301	100%	209	100%	66	100%	61	100%	5876	100%

4	Outcome Metrics	Medical	Nursing	Mental Health	Reentry Services	Dental/Oral Surgery	Specialty Clinic - On Island	Specialty Clinic - Off Island	Substance Use	Total
4.1	Percent completed	71%	65%	32%	74%	44%	65%	61%	100%	50%

5	Unscheduled Services	N
5.1	Sick Call Completed	337

X. VCBC

1	CHS Intakes (New Jail Admissions)	N
1.1	Completed CHS Intakes	0
1.2	Average time to completion once known to CHS (hours)	0.0

2	Referrals made to mental health service	N
2.1	Referrals made to mental health service	0
2.2	Referrals seen within 72 hours	0
2.3	Percent seen within 72 hours	

	Scheduled Services	Medic	al	Nur	sing	Mental	l Health	Reentry	Services	Dental/O	ral Surgery	Specialty Isla		• •	Clinic - Off and	Substa	nce Use	Tot	tal
	Service Outcomes	N	%	Ν	%	N	%	N	%	N	%	N	%	N	%	N	%	N	%
	Seen	90	36%	1110	81%	495	41%	268	68%	142	57%	105	34%	31	43%	4	100%	2245	58%
3	Refused & Verified	37	15%	49	4%	5	0%	28	7%	16	6%	101	32%	10	14%	0	0%	246	6%
	Not Produced	119	48%	202	15%	289	24%	85	22%	92	37%	107	34%	30	42%	0	0%	924	24%
	Rescheduled by CHS	2	1%	2	0%	408	34%	13	3%	0	0%	0	0%	0	0%	0	0%	425	11%
	Rescheduled by Hospital	N/A	N/A	N/A	N/A	N/A	N/A	N/A	N/A	N/A	N/A	N/A	N/A	1	1%	N/A	N/A	1	0%
	Total Scheduled Services	248	100%	1363	100%	1197	100%	394	100%	250	100%	313	100%	72	100%	4	100%	3841	100%

4	Outcome Metrics	Medical	Nursing	Mental Health	Reentry Services	Dental/Oral Surgery	Specialty Clinic - On Island	Specialty Clinic - Off Island	Substance Use	Total
4.1	Percent completed	51%	85%	42%	75%	63%	66%	57%	100%	65%

5	Unscheduled Services	N
5.1	Sick Call Completed	590

XI. WF

1	CHS Intakes (New Jail Admissions)	N
1.1	Completed CHS Intakes	6
1.2	Average time to completion once known to CHS (hours)	0.0

2	Referrals made to mental health service	N
2.1	Referrals made to mental health service	0
2.2	Referrals seen within 72 hours	0
2.3	Percent seen within 72 hours	

	Scheduled Services	Medic	al	Nur	sing	Menta	l Health	Reentry	Services	Dental/O	ral Surgery	Specialty Isla	Clinic - On and	Specialty Isla	Clinic - Off and	Substa	nce Use	Tot	tal
	Service Outcomes	N	%	Ν	%	N	%	N	%	N	%	N	%	N	%	Ν	%	N	%
	Seen	116	42%	898	64%	143	27%	55	70%	0	0%	17	14%	8	30%	13	100%	1250	51%
3	Refused & Verified	14	5%	162	12%	13	2%	4	5%	0	0%	2	2%	3	11%	0	0%	198	8%
	Not Produced	148	53%	340	24%	343	64%	18	23%	1	100%	101	83%	11	41%	0	0%	962	39%
	Rescheduled by CHS	1	0%	1	0%	37	7%	2	3%	0	0%	2	2%	4	15%	0	0%	47	2%
	Rescheduled by Hospital	N/A	N/A	N/A	N/A	N/A	N/A	N/A	N/A	N/A	N/A	N/A	N/A	1	4%	N/A	N/A	1	0%
	Total Scheduled Services	279	100%	1401	100%	536	100%	79	100%	1	100%	122	100%	27	100%	13	100%	2458	100%

4	Outcome Metrics	Medical	Nursing	Mental Health	Reentry Services	Dental/Oral Surgery	Specialty Clinic - On Island	Specialty Clinic - Off Island	Substance Use	Total
4.1	Percent completed	47%	76%	29%	75%	0%	16%	41%	100%	59%

5	Unscheduled Services	N
5.1	Sick Call Completed	123



CHS Access Report: September 2022

Version: 10/12/2022

I. Table of Contents

Contents

I.	Table of Contents
н.	Data Dictionary3
III.	Summary Data4
IV.	AMKC
V.	EMTC6
VI.	GRVC
VII.	NIC
VIII.	RMSC
IX.	RNDC
Х.	VCBC
XI.	WF

II. Data Dictionary

1	CHS Intakes (New Jail Admissions)	Definition
1.1	Completed CHS Intakes	Number of new jail admission intake encounters completed by CHS providers
1.2	Average time to completion once known to CHS (hours)	Number of hours between check-in by DOC and check-out by CHS for completed intake encounters (1.1)
2	Referrals made to mental health service	Definition
2.1	Referrals made to mental health service	All book and cases with an initial referral to mental health in reporting month. Facility-specific reports reference the housing facility at the time of the mental health referral was made.
2.2	Referrals seen within 72 hours	For all book and cases where an initial referral to mental health occurs in reporting month (2.1), total number of book and cases who had a mental health intake or psychiatric assessment where encounter date was <=72 hours from referral date.
2.3	Percent seen within 72 hours	2.2 divided by 2.1
	Scheduled services by discipline with outcomes	Definition
		-Shows direct, scheduled service encounters, total overall and by discipline, and disaggregates by outcome category recorded (N, %). Excludes encounters

	-Shows direct, scheduled service encounters, total overall and by discipline, and disaggregates by outcome category recorded (N, %). Excludes encounters scheduled for discharged patients.
3	-Specialty Clinic-On-Island encounters are for the following specialties: Audiology, Cardiology, Dermatology, Dialysis, ENT, Gynecology, Hand Specialist, ID Specialist, Nephrology, Neurology, Optometry, Orthopedic, Podiatry, Post Partum, Pre-Natal, Rehab Physical Therapy, Reproduction, Surgery
	-Specialty Clinic-Off-Island encounters are for the following specialties: Audiology, Breast, Cardiology, Cardiovascular, Chest, Dermatology,
	Endocrinology, ENT, Gastroenterology, General Surgery, Gynecology, Hand, Hematology, ID/Virology, Neurosurgery, Oncology, Ophthalmology, Oral
	Surgery, Orthopedic, Pain Management, Plastic Surgery, Podiatry, Renal, Rheumatology, Trauma, Urology, Vascular

4	Outcome Metrics	Definition
4.1	Percent completed	Sum of scheduled service outcomes "Seen" and "Refused & Verified" divided by "Total Scheduled Services"

5	Unscheduled Services	Definition
5.1	Sick call completed	Number of sick call encounters completed by CHS

III. Summary Data

1	CHS Intakes (New Jail Admissions)	Ν
1.1	Completed CHS Intakes	1660
1.2	Average time to completion once known to CHS (hours)	3.1

2	Referrals made to mental health service	Ν
2.1	Referrals made to mental health service	322
2.2	Referrals seen within 72 hours	242
2.3	Percent seen within 72 hours	75%

	Scheduled Services	ed Services Medical Nursing Mental Health Reentry Services Dental/Oral Surgery Sp		Specialty Clinic - On Island		Specialty Isla	Clinic - Off and	Substa	nce Use	To	tal								
	Service Outcomes	N	%	N	%	N	%	N	%	N	%	N	%	N	%	N	%	N	%
	Seen	1324	39%	16131	63%	8862	52%	3110	67%	636	39%	961	34%	200	38%	1136	93%	32360	57%
3	Refused & Verified	564	17%	1620	6%	147	1%	424	9%	80	5%	350	12%	66	12%	0	0%	3251	6%
	Not Produced	1408	42%	7758	30%	4508	26%	1047	23%	914	56%	1483	52%	233	44%	76	6%	17427	31%
	Rescheduled by CHS	70	2%	19	0%	3512	21%	60	1%	2	0%	36	1%	2	0%	6	0%	3707	7%
	Rescheduled by Hospital	N/A	N/A	N/A	N/A	N/A	N/A	N/A	N/A	N/A	N/A	N/A	N/A	32	6%	N/A	N/A	32	0%
	Total Scheduled Services	3366	100%	25528	100%	17029	100%	4641	100%	1632	100%	2830	100%	533	100%	1218	100%	56777	100%

4	Outcome Metrics	Medical	Nursing	Mental Health	Reentry Services	Dental/Oral Surgery	Specialty Clinic - On Island	Specialty Clinic - Off Island	Substance Use	Total
4.1	Percent completed	56%	70%	53%	76%	44%	46%	50%	93%	63%

5	Unscheduled Services	N
5.1	Sick Call Completed	4223

Note: The Otis Bantum Correctional Center (OBCC) facility closed in June 2022.

IV. AMKC

1	CHS Intakes (New Jail Admissions)	Ν
1.1	Completed CHS Intakes	13
1.2	Average time to completion once known to CHS (hours)	6.3

2	Referrals made to mental health service	N
2.1	Referrals made to mental health service	0
2.2	Referrals seen within 72 hours	0
2.3	Percent seen within 72 hours	

	Scheduled Services	Medic	al	Nur	sing	Mental	Health	Reentry	Services	Dental/O	al Surgery	Specialty Isla		Specialty Isla	Clinic - Off and	Substa	nce Use	To	tal
	Service Outcomes	N	%	Ν	%	N	%	N	%	N	%	N	%	N	%	N	%	N	%
	Seen	245	24%	2441	44%	3385	59%	737	66%	232	34%	216	29%	55	30%	358	92%	7669	50%
3	Refused & Verified	142	14%	173	3%	11	0%	142	13%	2	0%	63	8%	37	20%	0	0%	570	4%
	Not Produced	615	61%	2922	53%	900	16%	232	21%	438	65%	465	62%	77	42%	33	8%	5682	37%
	Rescheduled by CHS	1	0%	3	0%	1409	25%	14	1%	2	0%	12	2%	1	1%	0	0%	1442	9%
	Rescheduled by Hospital	N/A	N/A	N/A	N/A	N/A	N/A	N/A	N/A	N/A	N/A	N/A	N/A	12	7%	N/A	N/A	12	0%
	Total Scheduled Services	1003	100%	5539	100%	5705	100%	1125	100%	674	100%	756	100%	182	100%	391	100%	15375	100%

4	Outcome Metrics	Medical	Nursing	Mental Health	Reentry Services	Dental/Oral Surgery	Specialty Clinic - On Island	Specialty Clinic - Off Island	Substance Use	Total
4.1	Percent completed	39%	47%	60%	78%	35%	37%	51%	92%	54%

5	Unscheduled Services	N
5.1	Sick Call Completed	1004

V. EMTC

1	CHS Intakes (New Jail Admissions)	Ν
1.1	Completed CHS Intakes	1531
1.2	Average time to completion once known to CHS (hours)	2.9

2	Referrals made to mental health service	N
2.1	Referrals made to mental health service	298
2.2	Referrals seen within 72 hours	219
2.3	Percent seen within 72 hours	73%

	Scheduled Services	Medic	al	Nur	sing	Mental	l Health	Reentry	Services	Dental/O	ral Surgery	Specialty Isla	Clinic - On and	Specialty (Isla		Substa	nce Use	Tot	tal
	Service Outcomes	N	%	Ν	%	N	%	N	%	N	%	Ν	%	N	%	Ν	%	N	%
	Seen	124	32%	3050	71%	1197	51%	620	59%	1	100%	19	13%	9	33%	472	95%	5492	63%
3	Refused & Verified	111	29%	208	5%	48	2%	108	10%	0	0%	1	1%	0	0%	0	0%	476	5%
	Not Produced	151	39%	1008	24%	642	27%	312	30%	0	0%	121	86%	16	59%	27	5%	2277	26%
	Rescheduled by CHS	0	0%	1	0%	483	20%	8	1%	0	0%	0	0%	0	0%	0	0%	492	6%
	Rescheduled by Hospital	N/A	N/A	N/A	N/A	N/A	N/A	N/A	N/A	N/A	N/A	N/A	N/A	2	7%	N/A	N/A	2	0%
	Total Scheduled Services	386	100%	4267	100%	2370	100%	1048	100%	1	100%	141	100%	27	100%	499	100%	8739	100%

4	Outcome Metrics	Medical	Nursing	Mental Health	Reentry Services	Dental/Oral Surgery	Specialty Clinic - On Island	Specialty Clinic - Off Island	Substance Use	Total
4.1	Percent completed	61%	76%	53%	69%	100%	14%	33%	95%	68%

5	Unscheduled Services	N
5.1	Sick Call Completed	605

VI. GRVC

1	CHS Intakes (New Jail Admissions)	Ν
1.1	Completed CHS Intakes	0
1.2	Average time to completion once known to CHS (hours)	0.0

2	Referrals made to mental health service	N
2.1	Referrals made to mental health service	0
2.2	Referrals seen within 72 hours	0
2.3	Percent seen within 72 hours	

	Scheduled Services	Medic	al	Nur	sing	Mental	Health	Reentry	Services	Dental/O	al Surgery	Specialty Isla		• •	Clinic - Off and	Substa	nce Use	To	tal
	Service Outcomes	N	%	Ν	%	N	%	N	%	N	%	N	%	N	%	N	%	N	%
	Seen	106	33%	1934	47%	1396	56%	346	76%	85	29%	64	21%	19	31%	69	100%	4019	50%
3	Refused & Verified	33	10%	238	6%	6	0%	24	5%	20	7%	3	1%	0	0%	0	0%	324	4%
	Not Produced	178	56%	1926	47%	704	28%	86	19%	188	64%	237	78%	40	66%	0	0%	3359	41%
	Rescheduled by CHS	0	0%	1	0%	400	16%	0	0%	0	0%	0	0%	0	0%	0	0%	401	5%
	Rescheduled by Hospital	N/A	N/A	N/A	N/A	N/A	N/A	N/A	N/A	N/A	N/A	N/A	N/A	2	3%	N/A	N/A	2	0%
	Total Scheduled Services	317	100%	4099	100%	2506	100%	456	100%	293	100%	304	100%	61	100%	69	100%	8105	100%

4	Outcome Metrics	Medical	Nursing	Mental Health	Reentry Services	Dental/Oral Surgery	Specialty Clinic - On Island	Specialty Clinic - Off Island	Substance Use	Total
4.1	Percent completed	44%	53%	56%	81%	36%	22%	31%	100%	54%

5	Unscheduled Services	N
5.1	Sick Call Completed	645

VII. NIC

1	CHS Intakes (New Jail Admissions)	Ν
1.1	Completed CHS Intakes	0
1.2	Average time to completion once known to CHS (hours)	0.0

2	Referrals made to mental health service	N
2.1	Referrals made to mental health service	0
2.2	Referrals seen within 72 hours	0
2.3	Percent seen within 72 hours	

	Scheduled Services	Medic	al	Nur	sing	Menta	l Health	Reentry	Services	Dental/O	ral Surgery	Specialty Isla	Clinic - On and	Specialty Isla		Substa	nce Use	Tot	tal
	Service Outcomes	N	%	Ν	%	N	%	N	%	N	%	Ν	%	N	%	N	%	N	%
	Seen	238	73%	4646	85%	313	34%	166	60%	13	72%	169	51%	68	51%	31	94%	5644	75%
3	Refused & Verified	28	9%	532	10%	11	1%	29	10%	0	0%	46	14%	11	8%	0	0%	657	9%
	Not Produced	47	14%	285	5%	227	25%	74	27%	5	28%	109	33%	46	35%	2	6%	795	11%
	Rescheduled by CHS	12	4%	6	0%	374	40%	9	3%	0	0%	9	3%	0	0%	0	0%	410	5%
	Rescheduled by Hospital	N/A	N/A	N/A	N/A	N/A	N/A	N/A	N/A	N/A	N/A	N/A	N/A	8	6%	N/A	N/A	8	0%
	Total Scheduled Services	325	100%	5469	100%	925	100%	278	100%	18	100%	333	100%	133	100%	33	100%	7514	100%

4	Outcome Metrics	Medical	Nursing	Mental Health	Reentry Services	Dental/Oral Surgery	Specialty Clinic - On Island	Specialty Clinic - Off Island	Substance Use	Total
4.1	Percent completed	82%	95%	35%	70%	72%	65%	59%	94%	84%

5	Unscheduled Services	N
5.1	Sick Call Completed	389

VIII. RMSC

1	CHS Intakes (New Jail Admissions)	Ν
1.1	Completed CHS Intakes	116
1.2	Average time to completion once known to CHS (hours)	5.5

2	Referrals made to mental health service	N
2.1	Referrals made to mental health service	24
2.2	Referrals seen within 72 hours	23
2.3	Percent seen within 72 hours	96%

	Scheduled Services	Medic	al	Nur	sing	Menta	l Health	Reentry	Services	Dental/O	ral Surgery	Specialty Isla	Clinic - On and	Specialty Isla	Clinic - Off and	Substa	nce Use	Tot	tal
	Service Outcomes	N	%	N	%	N	%	N	%	N	%	N	%	N	%	N	%	N	%
	Seen	322	59%	1625	65%	1149	71%	522	79%	96	47%	282	53%	1	14%	135	88%	4132	66%
3	Refused & Verified	51	9%	267	11%	30	2%	54	8%	14	7%	47	9%	0	0%	0	0%	463	7%
	Not Produced	117	21%	602	24%	248	15%	71	11%	94	46%	196	36%	6	86%	13	8%	1347	22%
	Rescheduled by CHS	57	10%	7	0%	192	12%	13	2%	0	0%	12	2%	0	0%	6	4%	287	5%
	Rescheduled by Hospital	N/A	N/A	N/A	N/A	N/A	N/A	N/A	N/A	N/A	N/A	N/A	N/A	0	0%	N/A	N/A	0	0%
	Total Scheduled Services	547	100%	2501	100%	1619	100%	660	100%	204	100%	537	100%	7	100%	154	100%	6229	100%

4	Outcome Metrics	Medical	Nursing	Mental Health	Reentry Services	Dental/Oral Surgery	Specialty Clinic - On Island	Specialty Clinic - Off Island	Substance Use	Total
4.1	Percent completed	68%	76%	73%	87%	54%	61%	14%	88%	74%

5	Unscheduled Services	N
5.1	Sick Call Completed	603

IX. RNDC

1	CHS Intakes (New Jail Admissions)	Ν
1.1	Completed CHS Intakes	0
1.2	Average time to completion once known to CHS (hours)	0.0

2	Referrals made to mental health service	N
2.1	Referrals made to mental health service	0
2.2	Referrals seen within 72 hours	0
2.3	Percent seen within 72 hours	

	Scheduled Services	Medic	al	Nur	sing	Menta	Health	Reentry	Services	Dental/Or	al Surgery	Specialty Isla	Clinic - On Ind	Specialty Isla	Clinic - Off and	Substa	nce Use	Tot	tal
	Service Outcomes	N	%	N	%	N	%	N	%	N	%	N	%	N	%	Ν	%	N	%
	Seen	100	26%	644	54%	832	34%	362	63%	106	41%	93	34%	19	38%	57	100%	2213	42%
3	Refused & Verified	162	43%	37	3%	20	1%	33	6%	31	12%	66	24%	11	22%	0	0%	360	7%
	Not Produced	116	31%	516	43%	1289	53%	167	29%	122	47%	114	42%	17	34%	0	0%	2341	45%
	Rescheduled by CHS	0	0%	0	0%	306	13%	11	2%	0	0%	0	0%	1	2%	0	0%	318	6%
	Rescheduled by Hospital	N/A	N/A	N/A	N/A	N/A	N/A	N/A	N/A	N/A	N/A	N/A	N/A	2	4%	N/A	N/A	2	0%
	Total Scheduled Services	378	100%	1197	100%	2447	100%	573	100%	259	100%	273	100%	50	100%	57	100%	5234	100%

4	Outcome Metrics	Medical	Nursing	Mental Health	Reentry Services	Dental/Oral Surgery	Specialty Clinic - On Island	Specialty Clinic - Off Island	Substance Use	Total
4.1	Percent completed	69%	57%	35%	69%	53%	58%	60%	100%	49%

5	Unscheduled Services	N
5.1	Sick Call Completed	286

X. VCBC

1	CHS Intakes (New Jail Admissions)	Ν
1.1	Completed CHS Intakes	0
1.2	Average time to completion once known to CHS (hours)	0.0

2	Referrals made to mental health service	N
2.1	Referrals made to mental health service	0
2.2	Referrals seen within 72 hours	0
2.3	Percent seen within 72 hours	

	Scheduled Services	Medic	al	Nur	sing	Mental	l Health	Reentry	Services	Dental/O	al Surgery	Specialty Isla		• •	Clinic - Off and	Substa	nce Use	To	tal
	Service Outcomes	N	%	Ν	%	N	%	N	%	N	%	N	%	N	%	N	%	N	%
	Seen	90	45%	994	82%	477	47%	306	70%	102	56%	102	30%	25	46%	1	100%	2097	61%
3	Refused & Verified	24	12%	45	4%	2	0%	34	8%	13	7%	122	36%	7	13%	0	0%	247	7%
	Not Produced	86	43%	167	14%	222	22%	94	21%	66	36%	116	34%	17	31%	0	0%	768	22%
	Rescheduled by CHS	0	0%	1	0%	319	31%	5	1%	0	0%	1	0%	0	0%	0	0%	326	9%
	Rescheduled by Hospital	N/A	N/A	N/A	N/A	N/A	N/A	N/A	N/A	N/A	N/A	N/A	N/A	5	9%	N/A	N/A	5	0%
	Total Scheduled Services	200	100%	1207	100%	1020	100%	439	100%	181	100%	341	100%	54	100%	1	100%	3443	100%

4	Outcome Metrics	Medical	Nursing	Mental Health	Reentry Services	Dental/Oral Surgery	Specialty Clinic - On Island	Specialty Clinic - Off Island	Substance Use	Total
4.1	Percent completed	57%	86%	47%	77%	64%	66%	59%	100%	68%

5	Unscheduled Services	N
5.1	Sick Call Completed	564

XI. WF

1	CHS Intakes (New Jail Admissions)	N
1.1	Completed CHS Intakes	0
1.2	Average time to completion once known to CHS (hours)	0.0

2	Referrals made to mental health service	N
2.1	Referrals made to mental health service	0
2.2	Referrals seen within 72 hours	0
2.3	Percent seen within 72 hours	

	Scheduled Services	Medic	al	Nur	sing	Menta	l Health	Reentry	Services	Dental/O	ral Surgery	Specialty Isla	Clinic - On and	Specialty Isla	Clinic - Off and	Substa	nce Use	Tot	tal
	Service Outcomes	N	%	Ν	%	N	%	N	%	N	%	N	%	N	%	Ν	%	N	%
	Seen	99	47%	797	64%	113	26%	51	82%	1	50%	16	11%	4	21%	13	93%	1094	51%
3	Refused & Verified	13	6%	120	10%	19	4%	0	0%	0	0%	2	1%	0	0%	0	0%	154	7%
	Not Produced	98	47%	332	27%	276	63%	11	18%	1	50%	125	86%	14	74%	1	7%	858	40%
	Rescheduled by CHS	0	0%	0	0%	29	7%	0	0%	0	0%	2	1%	0	0%	0	0%	31	1%
	Rescheduled by Hospital	N/A	N/A	N/A	N/A	N/A	N/A	N/A	N/A	N/A	N/A	N/A	N/A	1	5%	N/A	N/A	1	0%
	Total Scheduled Services	210	100%	1249	100%	437	100%	62	100%	2	100%	145	100%	19	100%	14	100%	2138	100%

4	Outcome Metrics	Medical	Nursing	Mental Health	Reentry Services	Dental/Oral Surgery	Specialty Clinic - On Island	Specialty Clinic - Off Island	Substance Use	Total
4.1	Percent completed	53%	73%	30%	82%	50%	12%	21%	93%	58%

5	Unscheduled Services	N
5.1	Sick Call Completed	127

CHS Access Trend: July 2022 to September 2022

Version: 10/12/2022



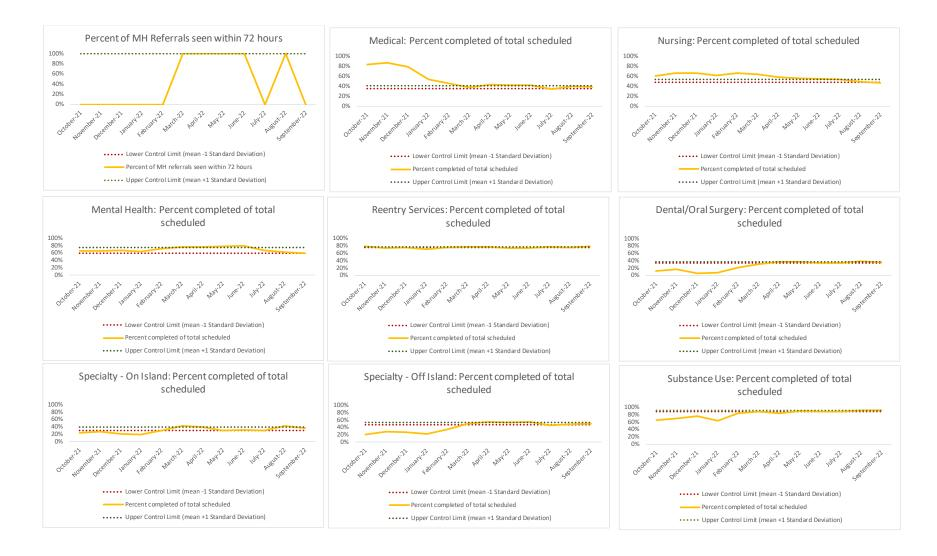
I. Table of Contents

Contents

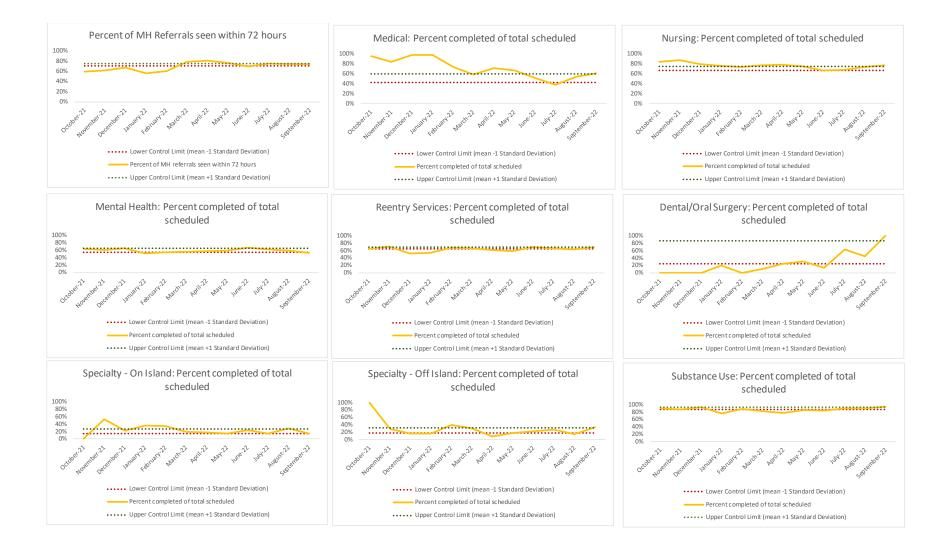
I.	Table of Contents	. 2
II.	АМКС	. 3
III.	EMTC	. 4
IV.	GRVC	. 5
V.	NIC	. 6
VI.	RMSC	. 7
VII.	RNDC	. 8
VIII.	VCBC	. 9
IX.	WF	10

Note: The Otis Bantum Correctional Center (OBCC) facility closed in June 2022.

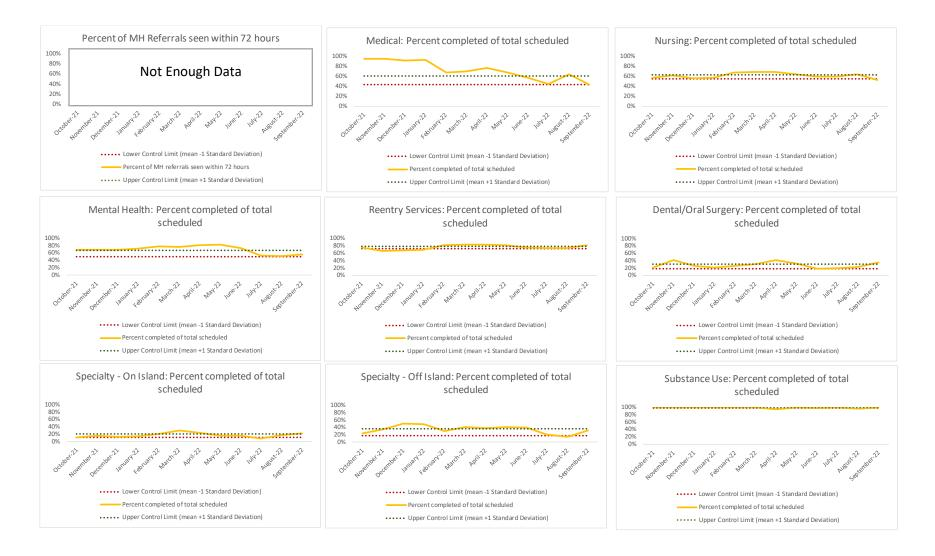
AMKC Ш.



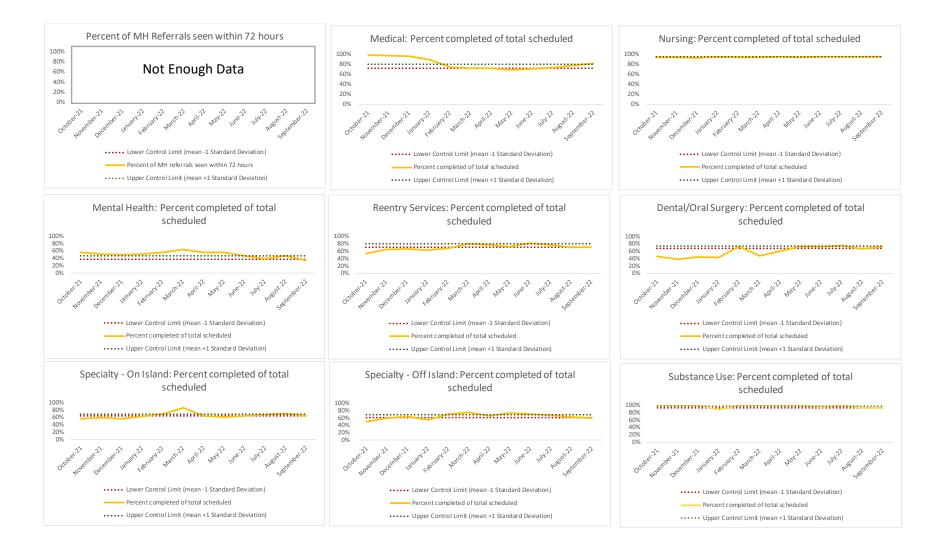
III. EMTC



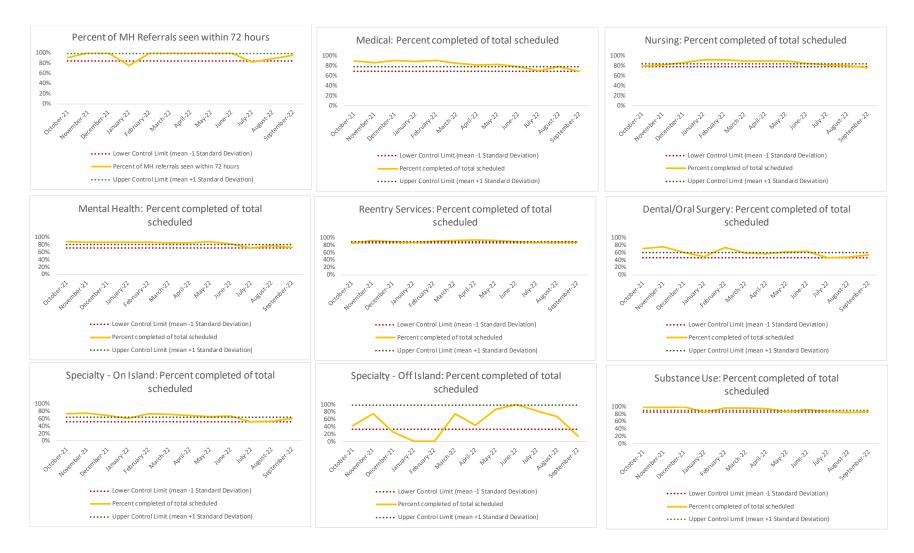
IV. GRVC



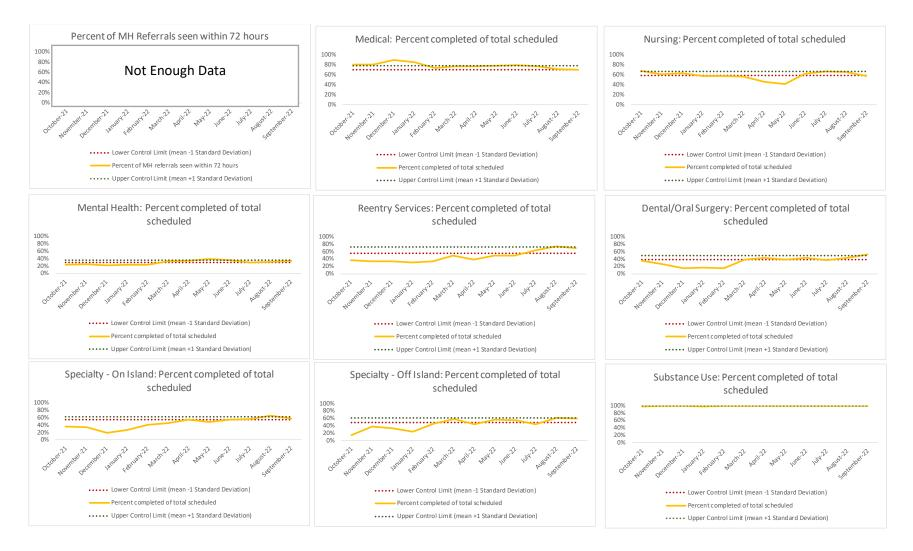
NIC



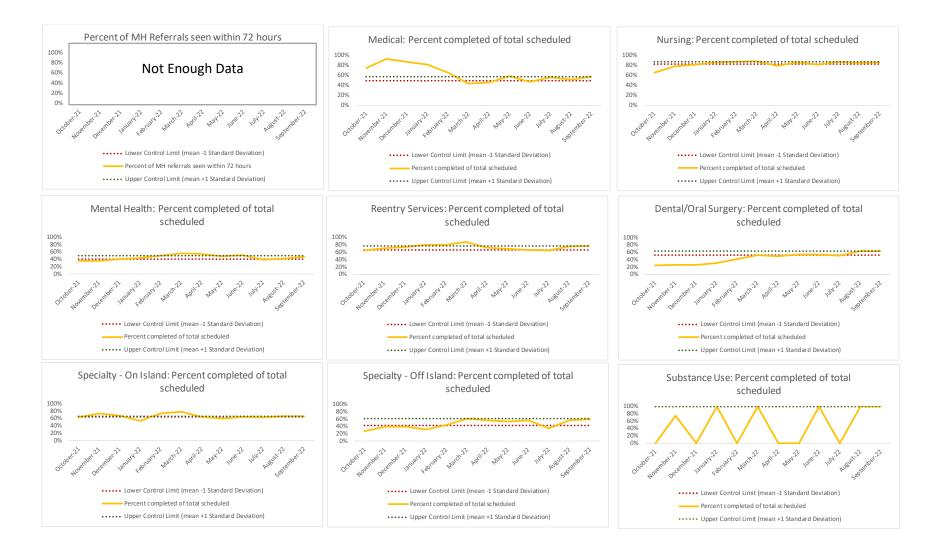
VI. RMSC



RNDC VII.



VIII. **VCBC**



WF IX.

